

Underscore® Oval

5.5' Bath **K-5715-W1**

Features

- Bask® heated surface creates spa-like relaxation with soothing warmth on your back, shoulders, and neck.
- Three heat settings allow you to customize the surface temperature.
- Molded lumbar support offers extra comfort while bathing.
- Oval-shaped basin offers a graceful and spacious bathing experience.
- Slotted overflow allows for deep soaking.
- Requires K-7271 or K-7272 Clearflo slotted overflow bath drain (sold separately).
- Center drain.

Material

Acrylic

Installation

Drop-in or under-mount.

Additional Hydrotherapy Options

- Soaking Bath 5715-0
- Soaking Bath + Bask heated surface 5715-W1
- BubbleMassage air bath 5716-G
- BubbleMassage air bath + chromatherapy 5716-GCR
- VibrAcoustic + BubbleMassage air bath 5716-GVB
- VibrAcoustic + BubbleMassage air bath + Bask heated surface + chromatherapy - 5716-GVBCW
- BubbleMassage air bath + Bask heated surface 5716-GW
- Whirlpool + heater 5716-H2
- VibrAcoustic 5716-VB
- VibrAcoustic + chromatherapy 5716-VBC
- VibrAcoustic + chromatherapy + Bask heated surface -5716-VBCW
- VibrAcoustic + Bask heated surface 5716-VBW
- Whirlpool + BubbleMassage air bath 5716-XH2G

Required Products/Accessories

K-7271 Brass Slotted Overflow Bath Drain

or

K-7272 PVC Slotted Overflow Bath Drain

Recommended Products/Accessories

K-883 Under-Mount Installation Kit K-24916 Wireless Music Kit



Codes/Standards

CSA B45.5/IAPMO Z124 UL 1795 CSA C22.2 No. 218.2

KOHLER® Plastic Baths and Receptors Lifetime Limited Warranty KOHLER® Hydrotherapy Components Five-Year Limited Warranty

See website for detailed warranty information.

Available Colors/Finishes

Color tiles intended for reference only.

Color	Code	Description
	0	White
	96	Biscuit
	47	Almond
	NY	Dune
	95	Ice™ Grey
	G9	Sandbar
	33	Mexican Sand™
	K4	Cashmere
	58	Thunder™ Grey
	7	Black Black™



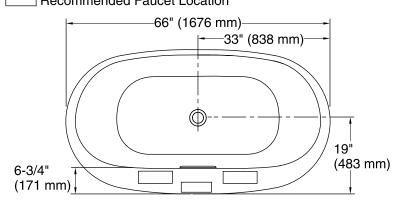


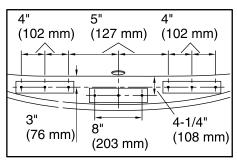
Underscore® Oval

5.5' Bath **K-5715-W1**

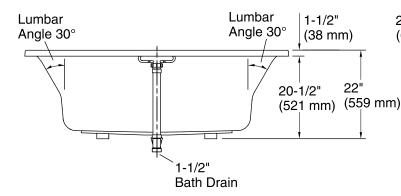
No change in measurements if connected with drain illustrated. (K-7272)

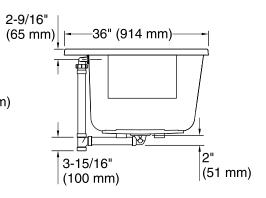
Recommended Faucet Location





Recommended Faucet Hole Location





Required Electrical Service

One circuit required, protected with Class A Ground-Fault Circuit-Interrupter (GFCI). Outside North America, this device may be known as a Residual Current Device (RCD).

Heated Surface: 120 V, 15 A, 60 Hz

Technical Information

All product dimensions are nominal.

Installation: Drop-in, Under-mount

Drain location: Center

Basin area, bottom: 47" x 26-1/4" (1193 mm x 666 mm)
Basin area, top: 61-3/16" x 28-3/8" (1554 mm x 721 mm)

Weight: 96 lbs (43.5 kg)

Minimum floor load: 52.1 lbs/ft² (254.4 kg/m²)

Water depth: 17-9/16" (446 mm)

Water capacity: 85.5 gal (323.7 L)

Template: Drop-in, 1268439-7, required, included Electrical component Heated Surface: 120 V, 0.5 A, 60 Hz, 65

rating: W

Notes

Measure your actual product for rough-in details. Install this product according to the installation instructions.

The hot water supply should be 70% of the capacity of the bath or greater. Installations will vary.

Provide one grounded electrical outlet within 24" (610 mm) of each component.

If installing a rim-mount faucet, make sure there is no interference above or below the deck before drilling any holes.

