

MEMOIRS_®

Features

- Brass construction
- Deck-mount
- · Variety of handle style options

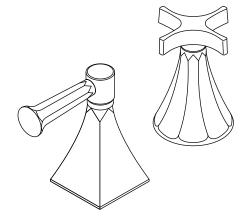
VALVE TRIM
K-T467

ADA

Codes/Standards Applicable

Specified model meets or exceeds the following:

- ASME A112.18.1/CSA B125.1
- ADA
- ICC/ANSI A117.1



Colors/Finishes

- CP: Polished Chrome
- Other: Refer to Price Book for additional colors/finishes

Accessories

- CP: Polished Chrome
- Other: Refer to Price Book for additional colors/finishes
- · NA: None applicable

Specified Model

Model	Description	Color/Finish	
K-T467-3C	Valve trim with Classic cross handles	□ CP	☐ Other
K-T467-4C	Valve trim with Classic lever handles	□ CP	☐ Other
K-T467-3S	Valve trim with Stately cross handles	□ CP	☐ Other
K-T467-4S	Valve trim with Stately lever handles	□ CP	☐ Other

Required Accessories			
K-300-K	1/2" High-Flow Ceramic Disc Valve System OR	□ NA	
K-301-K	3/4" High-Flow Ceramic Disc Valve System OR	□NA	
K-300-KR	1/2" High-Flow Ceramic Disc Valve System	□NA	

Product Specification

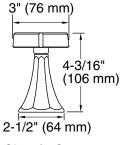
Two-handle deck-mount high-flow valve trim shall be of brass construction. Product shall include a variety of handles. Valve trim shall be Kohler Model K-T467-____ and valve system shall be Kohler Model K-____-NA.

MEMOIRS_®

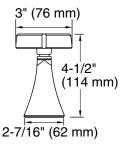
Optional accessories:	
Deep roughing-in kit for high-flow deck-mount bath faucets (all handles)	58598
Deep roughing-in kit for high-flow deck-mount bath faucets (all handles)	73102
Deep roughing-in kit for 3/4" (19 mm) high-flow deck-mount bath faucets (lever handles)	1032705

Installation Notes

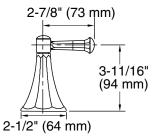
Install this product according to the installation guide.



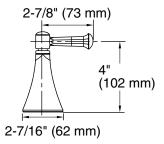
Classic Cross



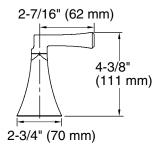
Stately



Classic Lever



Stately Faceted Lever



Stately Deco Lever

Product Diagram

