



Three Handle Tub & Shower Trim

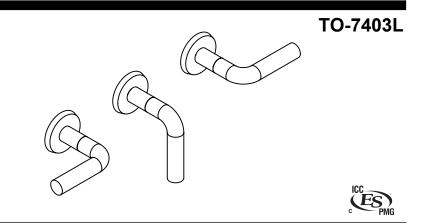
Features

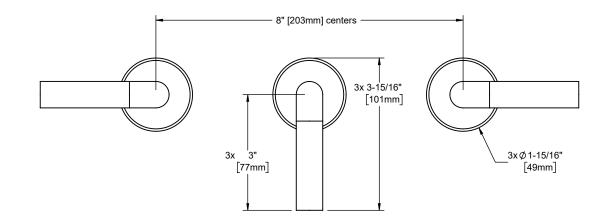
- Available in 28 finishes including 13 PVD finishes
- All brass construction
- Less head, arm, flange, and spout
- Requires rough valve: 3-VR (sold separately)

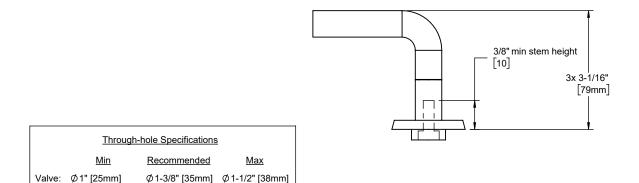
Codes/Standards Applicable

Meets or exceeds the following at date of manufacture:

• ASME A112.18.1/CSA B125.1







Current and a sub		
Specifications sub	ject to change	without notice

Dimensions are inches, rounded to 1/16" [Dimensions in brackets are mm, rounded to 1mm]